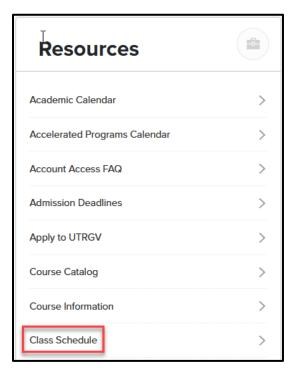
Quick Guide to Banner Self-Service Searching for Classes by Special Group

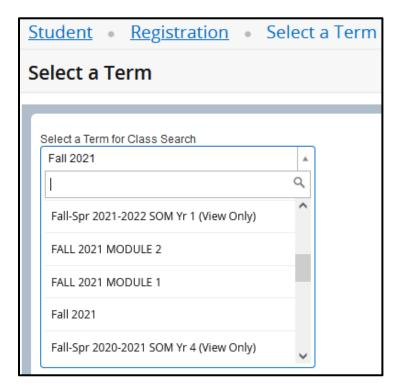
1. Go to the MyUTRGV student portal using an approved web browser. ASSIST self-service is recommended on this web browser:



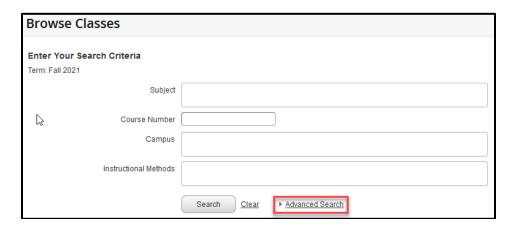
2. Click on *Class Schedule* from the Resources list before signing-in.



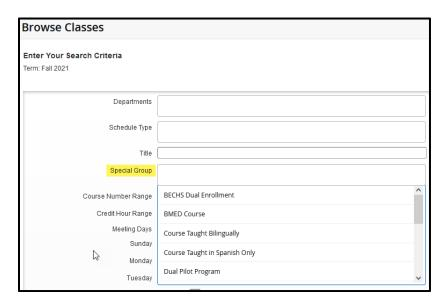
3. Choose a term from the drop-down menu option and click 'Continue'. *Note: Terms with "Module" are for classes scheduled for the Accelerated Online Program.*



4. Click on the Advanced Search link.



5. In the *Special Group* text box, start typing to select a group from the list.



6. Once group is selected, tab over to bottom of page and click on 'Search' button.

